

## CrestEnglish



#### Welcome to Mr. Salyers's Class

On this page, you will find everything you need to succeed in my class or to keep up to date y browse assignments, classroom projects, resources, and much more. If you need to turn in an a you need to send me a message, feel free to call me at school, or for a quicker response, use the

As you can tell, I like to use humor in my classroom. I believe education should be fun for stu better when they enjoy learning. What's more, I believe that students will even allow me to challe challenge.

Start by going to Crestenglish.com

I am looking forward to each and every day with all of my students. Thanks for being a contributing part of our shared educational experience.

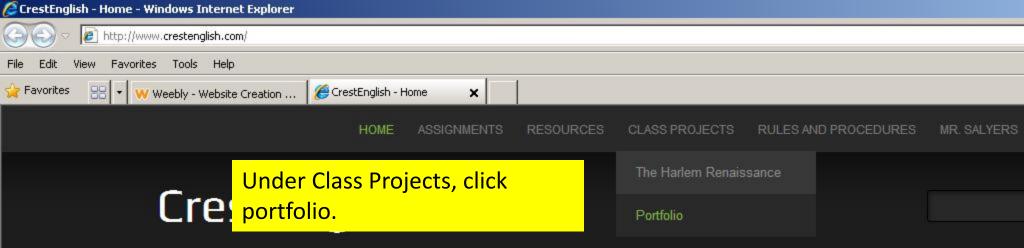
Mr. Salyers

## If you are absent, use this form to turn in assignments electronically.

# Use this form to message Mr. Salyers directly.

Name

Name \*

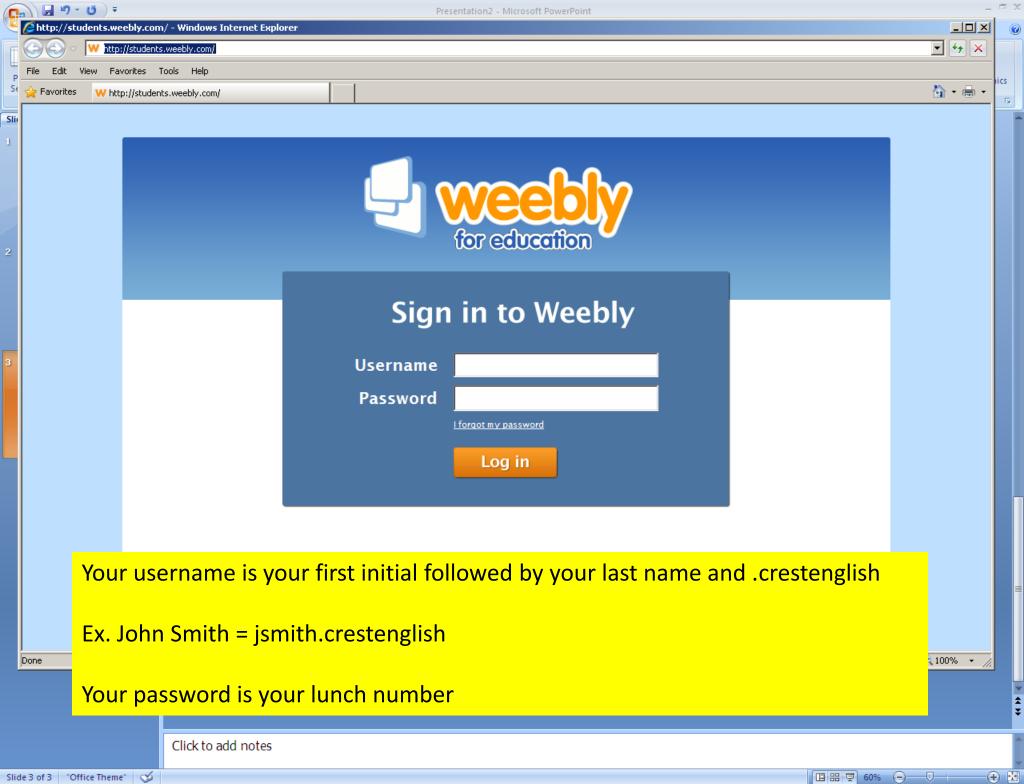




### Welcome to Mr. Salyers's Class

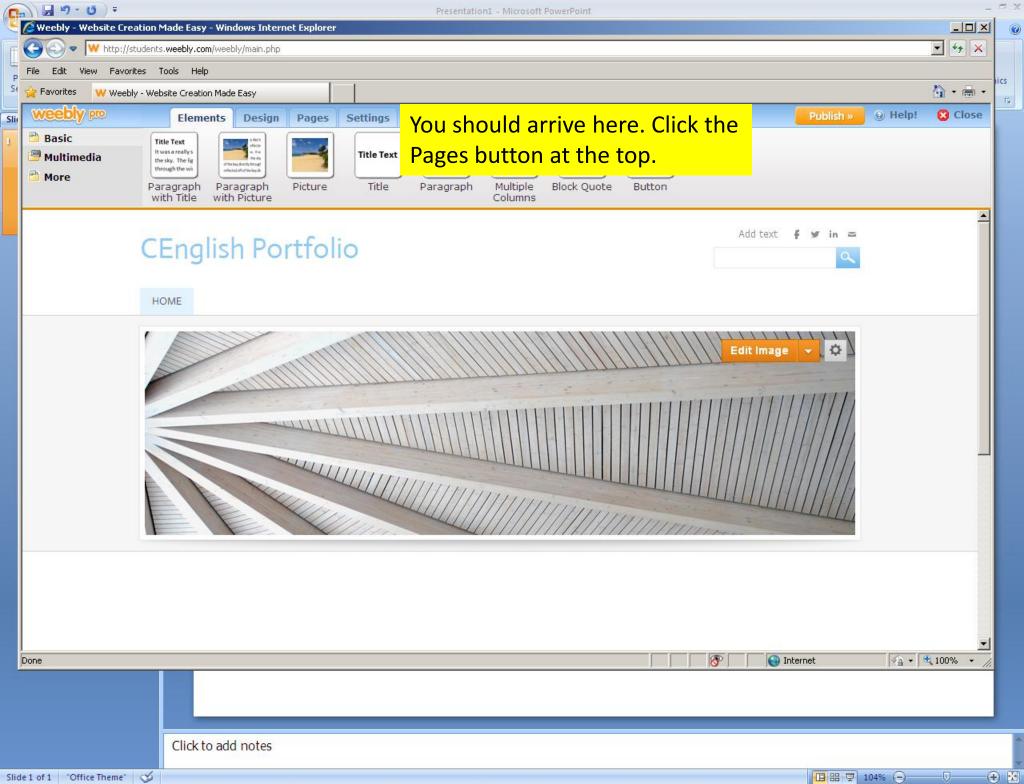
On this page, you will find everything you need to succeed in my class or to keep up to date with your student in my class. Use the navigation tabs browse assignments, classroom projects, resources, and much more. If you need to turn in an assignment on a day you are absent, use the form belo you need to send me a message, feel free to call me at school, or for a quicker response, use the form below.

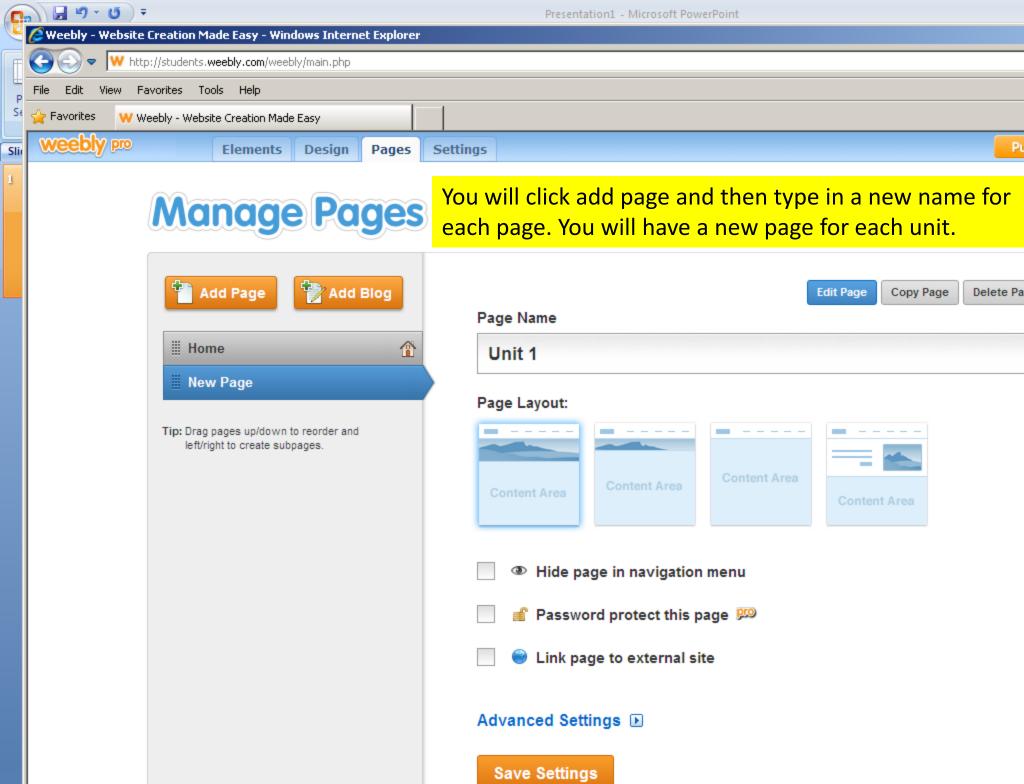
As you can tell, I like to use humor in my classroom. I believe education should be fun for students, and when it really comes down to it, I believe the better when they enjoy learning. What's more, I believe that students will even allow me to challenge them more, even challenge themselves, if they can challenge

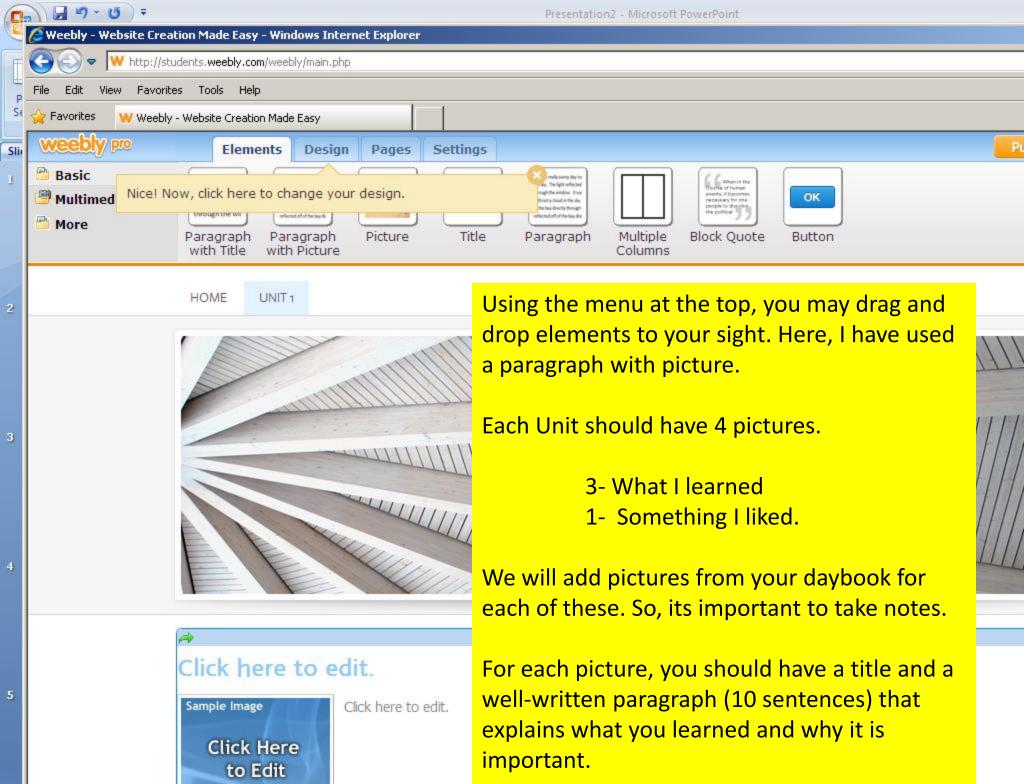


0	🔒 🗐 🕆 😈 ) 🔻 👘			Presentatio	on2 - Microsoft PowerP	oint		
9	🖉 Weebly - Website Creat	ion Made Easy - Windows Int	ernet Explorer					
f	🕒 🕤 🗢 👿 http://stud	dents. <b>weebly.com</b> /weebly/main.p	ηp					
P	File Edit View Favorite:	s Tools Help						
Se		· Website Creation Made Easy						
Sliv	weebly pro	Elements Desig	n Pages Set	tings				PL
l	<ul> <li>Basic</li> <li>Multimedia</li> <li>More</li> </ul>	Title Text It was a really s the sky. The lig through the win	Т	The start area for a start of the start of t	2007	When is the software the of hermony the fill becomes pointed of the description		
		Paragraph Paragraph with Title with Picture	Picture	Title Paragraph	Multiple Bloc Columns	k Quote Button		
	Great! Now drag or	ne of these elements on t	o your page.	ľ.				
2								
		HOME	Enter V	Vebsite Tit	le			
3			Site Title					
,							Save Title	
		ELE	KU		11111111			

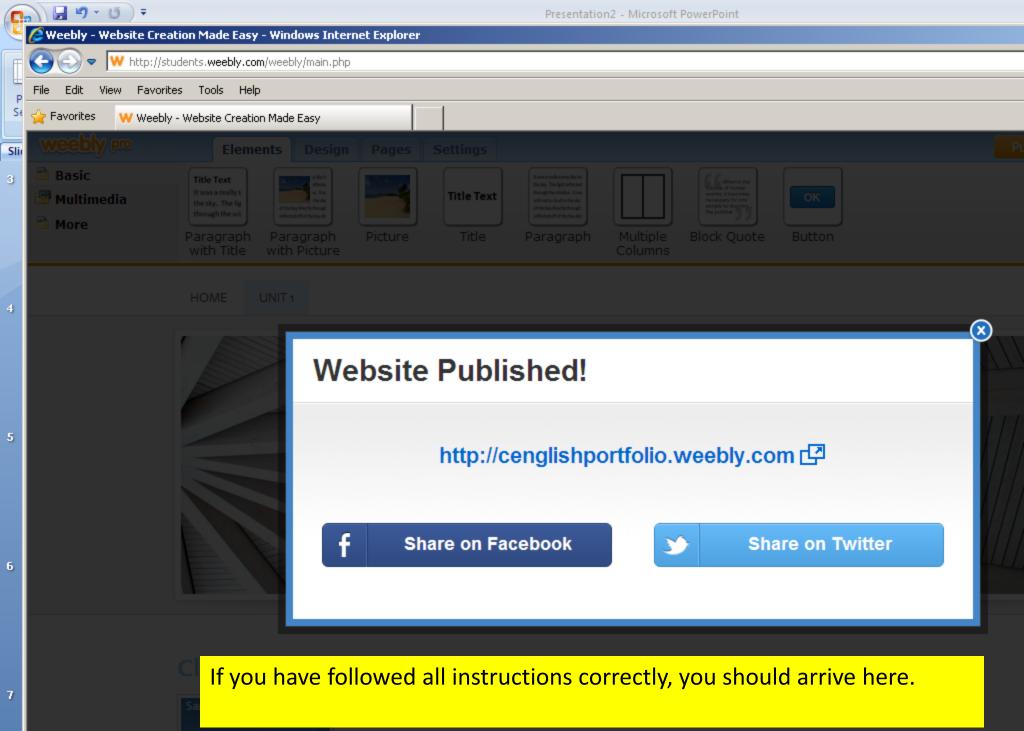
You should arrive at this screen. Your title should be your first initial and last name followed by ENG Port folio. Ex. John Smith= jsmith ENG III portfolio



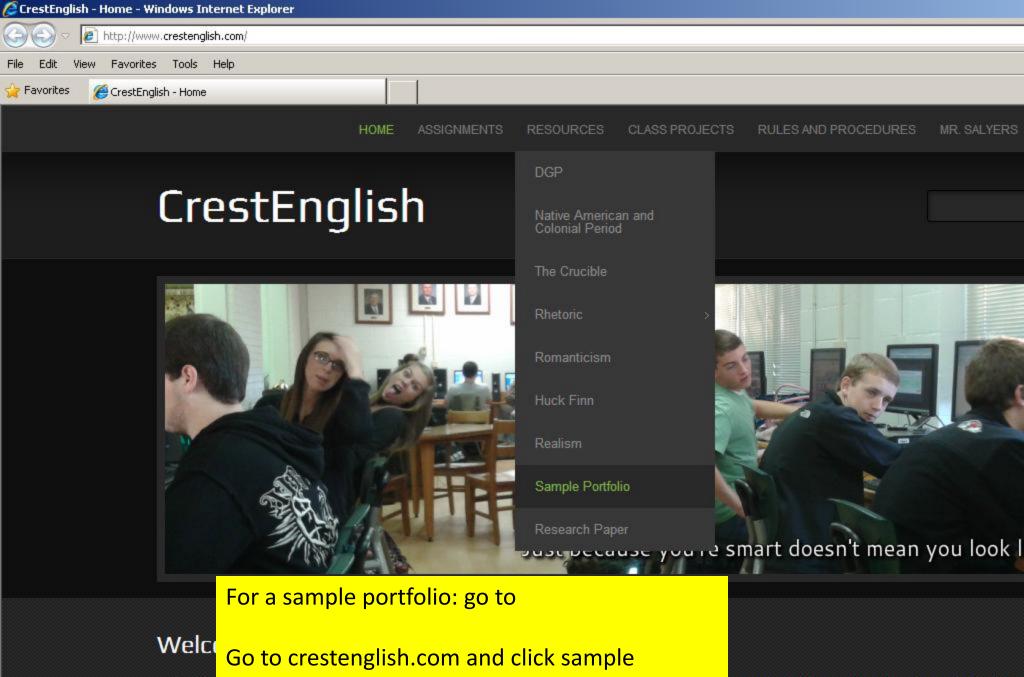




Presentation	1 - Microsoft PowerPoint – 🗖 🗴							
Gweebly - Website Creation Made Easy - Windows Internet Explorer								
T C C C V http://students.weebly.com/weebly/main.php	• + <del>,</del> ×							
P File Edit View Favorites Tools Help	lics							
St 👷 Favorites W Weebly - Website Creation Made Easy								
🔤 🚾 When you have finished working, click the orange publish 🛛 🛛 💭 🔤 🗠 🖉 🖉 🖉								
button a the top right corner. If asked to choose your domain,								
click "Use a Subdomain of Weebly.com and type in your								
username.								
Ex. John Smith= jsmith.crestenglish								
Ex. John Shinth- Jshinth.crestengish								
This is the address where people will find yo	ur website online.							
Lise a Subdomain of Weebly								
Use a Subdomain of Weebly.     A great way to get your website starter								
http://	.weebly.com							
	Continue							
Click here to edit.								
Sample Image Click here to edit.								
Click Here								
to Edit								
Done	🚫 🚫 Internet 🖓 🗣 100% 👻							
Click to add pater								
Click to add notes								
Slide 1 of 1 "Office Theme" 🧭	□ 部 코 104% ● 🔛							



Click Here to Edit



On this portfolio under resources.

your student in my class. Use the navigation tabs gnment on a day you are absent, use the form belo

you need to send me a message, feel free to call me at school, or for a quicker response, use the form below.

As you can tell, I like to use humor in my classroom. I believe education should be fun for students, and when it really comes down to it, I believe the better when they enjoy learning. What's more, I believe that students will even allow me to challenge them more, even challenge themselves, if they can challenge



### Unit 1- Native American You should arrive here

#### Significant Moment #1-



www.engiiiportfolio.weebly.com

This page contains detailed instructions about what your portfolio should look like.

### Significant Moment #2-"Student Made Title"

Students will upload pictures from their daybooks of moments of significant learning in each unit. This can be notes from a homework assignment, notes from classroom lectures, reading notes, assigned work, or anything that has contributed to the students understanding of the material. The student will then title

